Starlight Global Infrastructure Fund

Series F

As at December 31, 2024



Fund Overview

The Fund aims to provide regular current income by investing globally in companies with either direct or indirect exposure to infrastructure.

Investor Suitability

- For those who are seeking a regular source of income
- For those who are seeking a balance of current income and the potential for long-term capital appreciation
- For those who are seeking to add global hard asset diversification to their investment portfolio

Investment Management



Dennis Mitchell

Chief Executive Officer and Chief Investment Officer Fund Tenure: October 02, 2018



Hisham Yakub

Senior Portfolio Manager Fund Tenure: March 13, 2023

Fund Details

Inception Date	October 2018
Total Net Assets	\$64.7 Million
NAV	\$10.862
Fund Code	SLC202
Currency	CAD
MER (%)	1.27
Management Fee (%)	0.70 - 0.90
Min. Investment	\$500 initial / \$25 additional
Monthly Distribution	\$0.0477
Yield	5.27%

Portfolio Characteristics

Total Number of Holdings	43
Active Share ¹	86

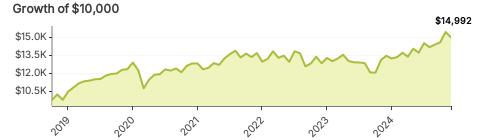
Risk Rating*

Low Low to Med	Med	Med to High	High
----------------	-----	-------------	------

Investment Type

	Value	Blend	Growth
Large Cap		•	
Mid Cap		•	
Small Cap		•	

Fund Performance



Calendar Year Returns (%)

2023	2022	2021	2020	2019
4.9	-6.2	6.8	3.8	26.5

Compound Returns (%)

YTD	1 mo	3 mo	6 mo	1 yr	3 yrs	5 yrs	Incept
11.6	-2.9	4.3	9.4	11.6	3.1	4.0	6.7

Compound growth calculations are used only for the purpose of illustrating the effects of compound growth and are not intended to reflect future value of any investment fund or returns on investment in any investment fund.

Annual Distributions (\$/unit)

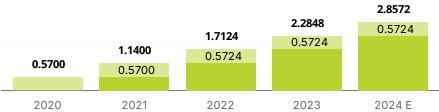
2020	2021	2022	2023	2024
0.5700	0.5700	0.5724	0.5724	0.5724

2024 Annual distribution based on monthly fixed distribution for the year.

Return of Capital (%/unit)

2018	2019	2020	2021	2022	2023
36.69	80.83	90.15	34.98	79.10	84.22

Cumulative Distributions (\$/unit)

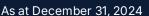


024 Cumulative distribution based on monthly fixed distribution for the year.

Top 10 Holdings (listed alphabetically)

The top 10 holdings make up 38.0% of the Fund	Sector
Bloom Energy Corporation	Industrials
Cheniere Energy Inc.	Energy
Cogent Communications Holdings, Inc.	Communication Services
Nasdaq, Inc.	Financials
NextEra Energy, Inc.	Utilities
Northland Power Inc.	Utilities
RWE Aktiengesellschaft	Utilities
Starlight Private Global Infrastructure Pool, Series I	Private Investments
TransAlta Corporation	Utilities
UB Ventures I LP	Private Investments

Starlight Global Infrastructure Fund — Series F





Asset Allocation Geographic Allocation

Equity	84.0%	United States	41.4%	Canada	33.6%
Private Investments	15.4%	Netherlands	6.0%	France	5.8%
Cash and Cash Equivalents	0.6%	Germany	3.5%	Spain	3.3%
		United Kingdom	2.6%	Denmark	2.3%
		Switzerland	1.5%		
		Excludes cash and cash equivalents.			

Sector Allocation

Utilities	27.9%	Industrials	17.7%	Energy	15.8%
Private Investments	15.4%	Communication Services	7.5%	Financials	6.6%
Real Estate	6.4%	Information Technology	2.2%	Cash and Cash Equivalents	0.6%

Fund Codes and 2024 Annual Distributions

Series	Fund Codes	Annual Distributions (\$/unit)
ETF	SCGI	0.5724
Α	SLC102	0.5700
Т6	SLC152	0.5535
F	SLC202	0.5724
FT6	SLC252	0.5878

Fees (%)

	Series ETF	Series A	Series T6	Series F	Series FT6
Net management fees ²					
< \$249,999.99	0.90	1.90	1.90	0.90	0.90
\$250,000.00 and \$499,999.99	0.90	1.85	1.85	0.85	0.85
\$500,000.00 and \$999,999.99	0.90	1.80	1.80	0.80	0.80
\$1 M and \$2,500,000.00	0.90	1.75	1.75	0.75	0.75
> \$2.5 M	0.90	1.70	1.70	0.70	0.70
Fixed administration fees	0.20	0.20	0.20	0.20	0.20

Starlight Capital is an independent Canadian asset management firm with over \$1 billion in assets under management. We manage Global and North American diversified private and public equity investments across traditional and alternative asset classes, including real estate, infrastructure and private equity. Our goal is to deliver superior risk-adjusted, total returns to investors through a disciplined investment approach: Focused Business Investing. Starlight Capital is a whollyowned subsidiary of Starlight Investments. Starlight Investments is a leading global real estate investment and asset management firm with over 360 employees and \$28B in AUM. A privately held owner, developer and asset manager of over 66,000 multi-residential suites and over 7 million square feet of commercial property space. Learn more at www.starlightcapital.com and connect with us on LinkedIn at www.linkedin.com/company/starlightcapital/

For additional information or to learn how you may purchase this Fund, please contact your financial advisor or Starlight Capital at:

1-833-752-4783 info@starlightcapital.com

1400-3280 Bloor Street West Toronto, Ontario, Canada M8X 2X3 starlightcapital.com

*Where this is a new fund, the risk rating is only an estimate by Starlight Capital. Generally, we determine the risk rating for each fund in accordance with a standardized risk classification methodology in NI 81-102 that is based on the fund's historical volatility as measured by the 10-year standard deviation of the returns of the fund. Standard deviation is a common statistic used to measure the volatility and risk of an investment. Funds with higher standard deviations are generally classified as being more risky. Just as historical performance may not be indicative of future returns, a fund's historical volatility may not be indicative of its future volatility. You should be aware that other types of risk, both measurable and non-measurable, also exist.

Active share measures the percentage of a portfolio's holdings that are different from those in its benchmark. Active share shows how the manager is actively exploiting opportunities that are not reflected in the index. The benchmarks used for analysis for i) global infrastructure public securities is the S&P Global Infrastructure Index (CAD); ii) global real estate public securities is the FTSE EPRA/NAREIT Developed Total Return Index (CAD), and (iii) global public securities is the MSCI World Index (Gross Total Return) (CAD).

²The net management fee for each asset-tier level is calculated based on an investment at the mid-point of each corresponding asset-tier level. The net management fee includes the management fee rebates which, are automatically reinvested in additional units of the fund.

³For advisors that want management fees and/ or service fees charged separately outside of the funds and the ability to customize service fees between the advisor and their client monthly by redeeming units in their clients account.

Commissions, trailing commissions, management fees and expenses all may be associated with investment funds. The indicated rates of return are the historical annual compound total returns net of fees (except for figures of one year or less, which are simple total returns) including changes in security value and reinvestment of all distributions and do not take into account sales, redemption, distribution or optional charges or income taxes payable by any security holder that would have reduced returns. Investment funds are not guaranteed, their values change frequently, and past performance may not be repeated. Please read the prospectus or other applicable offering document before investing. Investors should consult with their advisors prior to

The information contained herein is not an offer to sell nor a solicitation to buy any security. Such an offer can only be made by prospectus or other applicable offering document.

There are ongoing fees and expenses associated with owning units of an investment fund. An investment fund must prepare disclosure documents that contain key information about the fund. You can find more detailed information about the fund in these documents.

Starlight, Starlight Investments, Starlight Capital and all other related Starlight logos are trademarks of Starlight Group Property Holdings Inc.

The FundGrade A® rating is used with permission from Fundata Canada Inc., all rights reserved. Fundata is a leading provider of market and investment funds data to the Canadian financial services industry and business media. The Fund-Grade A® rating identifies funds that have consistently demonstrated the best risk-adjusted returns throughout an entire calendar year. For more information on the rating system, please visit: www.Fundata.com/ProductsServices/FundGrade.aspx.

The Refinitiv Lipper Fund Awards are based on the Lipper Leader for Consistent Return rating, which is a risk-adjusted performance measure calculated over 36, 60 and 120 months. Lipper Leaders fund ratings do not constitute and are not intended to constitute investment advice or an offer to sell or the solicitation of an offer to buy any security of any entity in any jurisdiction. For more information, see lipperfundawards.com.